



THE END OF THE LEVIATHAN AND THE RISE

OF THE SELF ORGANIZING COMMUNITY

Social Innovation
Metrics, opportunities, risks and political implication
Focus on Europe –Meditarianean region

February 28th 2013Our Shared Future – MALTA



Agenda

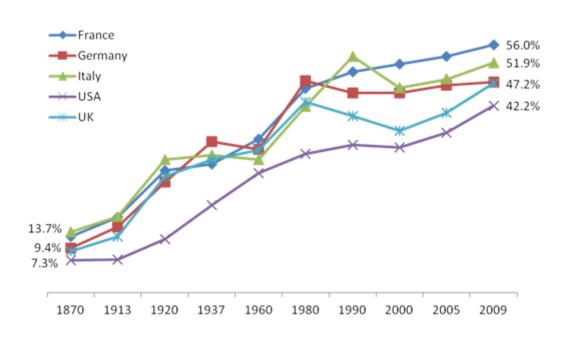
- The Paradox of the Leviathan
- The lever of accountability
- The Big Society
- The Social Innovation Index
- The Policy hypotheses and open questions

The Paradox of the Leviathan



The Size of the Leviathan (1)

Government spending as percentage of the GDP

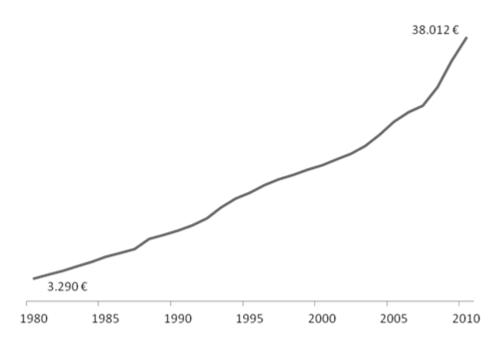


Source: IMF; OECD; Economist



The Size of the Leviathan (2)

Pro Capita public debt from 1980 to 2010 (UK, Spain, France, Germany, Italy, USA and Japan)

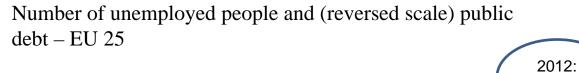


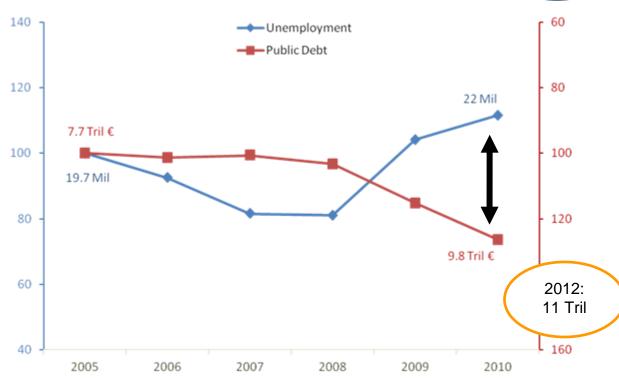
Source: Vision on Eurostat, IMF and World Bank data




The challenge (1)

25 mil

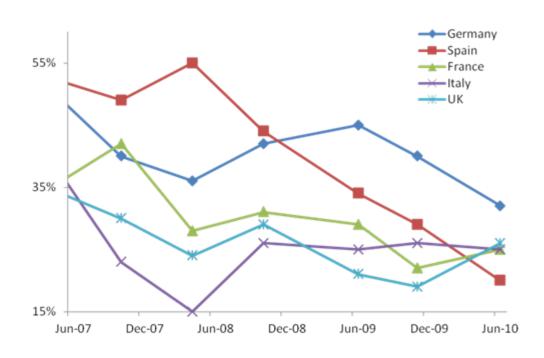






The challenge (2)

Percentage of people who trust their public administration

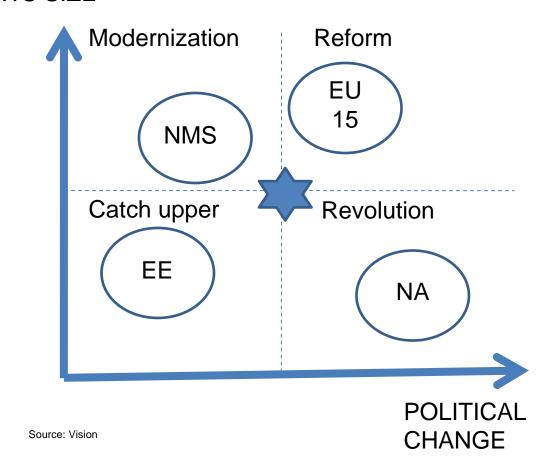


Source: Vision on Eurobarometer data


social innovation on the rise

Comparing different worlds

WS SIZE

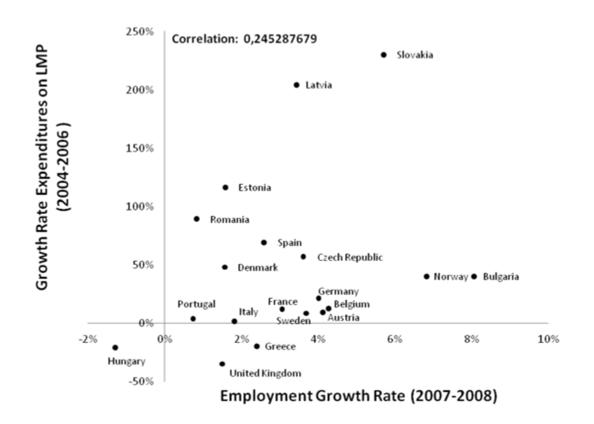


The lever of accountability



Differences in performance as far as welfare ...

Correlation between growth rates of expenditures on LMP (2004-2006) and Employment growth rate (2007-2008)



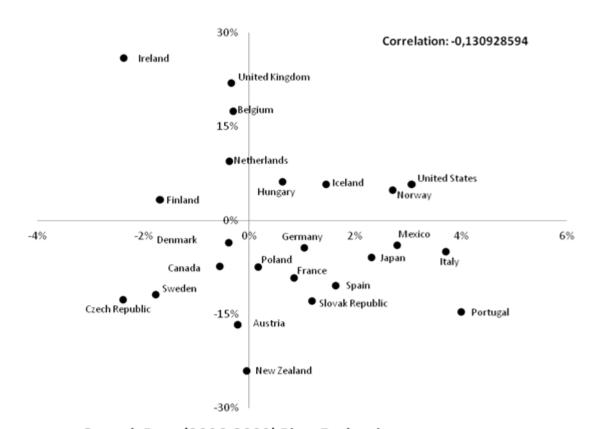
SOURCE: VISION ON EUROSTAT DATA



Expenditures in Education

... and in education

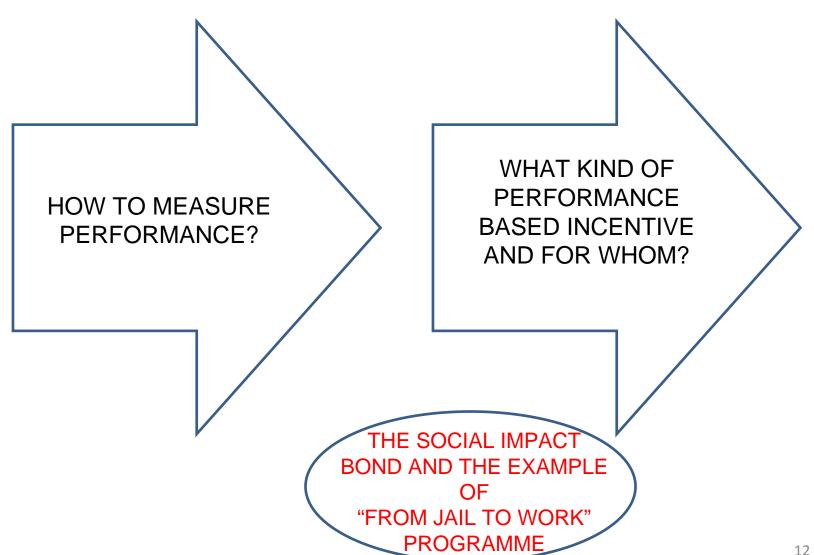
Growth rate public expenditure in education 2000-2007 and growth rate of the scores of the PISA evaluation 2006-2009



Growth Rate (2006-2009) Pisa Evalutaion

SOURCE: VISION ON OECD DATA


The problem of accountability



Big Society?

Beyond the Leviathan (1)

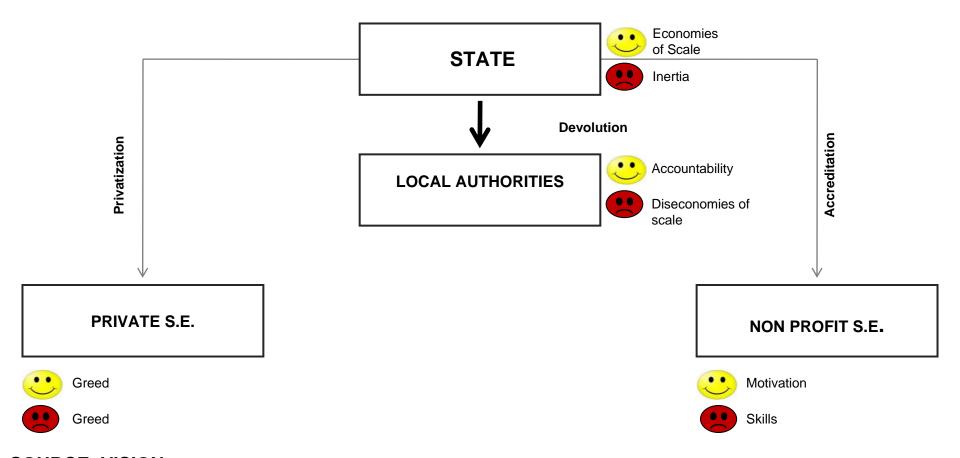
Institutional arragements public goods production and delivery



SOURCE: VISION

Beyond the Leviathan (2)

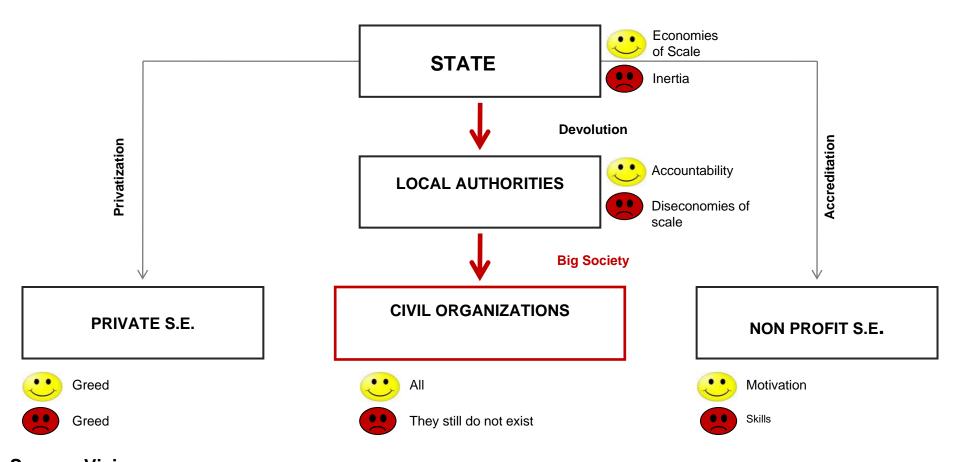
Institutional arragements public goods production and delivery



SOURCE: VISION

Beyond the Leviathan (3)

Institutional arragements public goods production and delivery



Source: Vision

Social Innovation Index



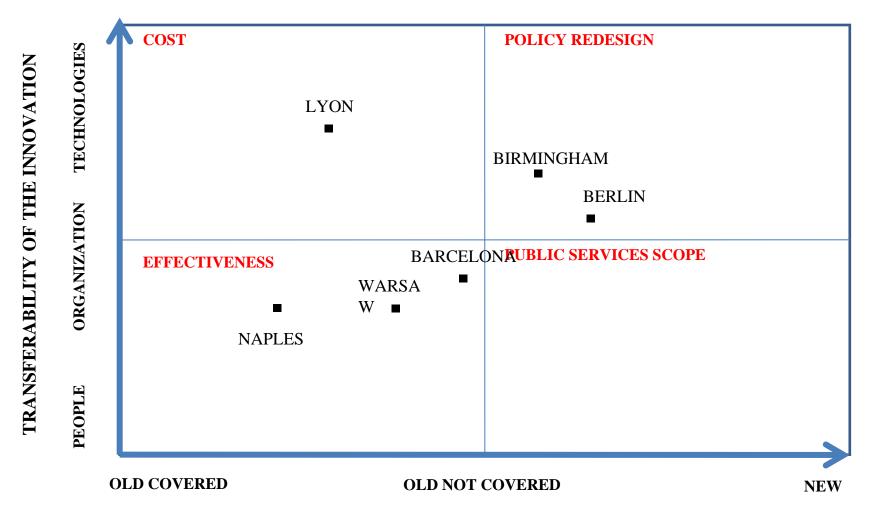
The city of the future

	Mobility	Waste manage ment	Housing	Education (kindergart en)	Energy	Security
Naples / Italy						
Lyon/ France						
Barcelona/ Spain						
Warsaw/ Poland						
Berlin/ Germany						
Birmingham/ Uk						

Social Innovation Map (1)

SCALABILITY OF SOCIAL INNOVATION AS A FUNCTION OF ECONOMICS

URBAN MOBILITY



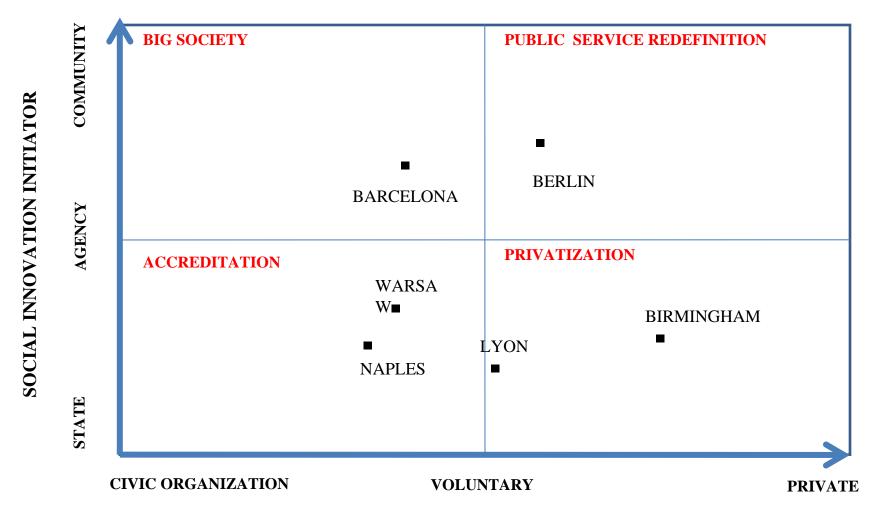
NOVELTY OF THE SERVICE

Source: Vision

Social Innovation Map (2)

SCALABILITY OF SOCIAL INNOVATION AS A FUNCTION OF (DE) REGULATION

WASTE MANAGEMENT



NATURE OF SOCIAL INNOVATOR

Source: Vision

Policy hypotheses and open questions



Policy Hypotheses for Europe

22

- 1. Introduction of **incentives for banks, tax payers and donors** that invest in social enterprises
- 2. Development of a **system of monitoring of the performances** based on few key indicators
- **3.** Redesign of the state balance and identification of the cost of services
- **4. Bonuses and sanctions** for social enterprises
- 5. Creation of a government **policy unit** on Social Innovation
- **6. Deliberative democracy** for citizens for claiming back certain services
- 7. Institutional flexibility for performance based reallocation on of powers

FONTE: VISION



Open Questions

- 1. The novelty of the idea
- 2. The paradox of the Leviathan
- 3. The assessment of discontinuities
- 4. The conflict of interest
- 5. The question of the decision maker
- б. The issue of money
- 7. The issue of taxation
- 8. The implications for institutions and for politics



www.visionwebsite.eu